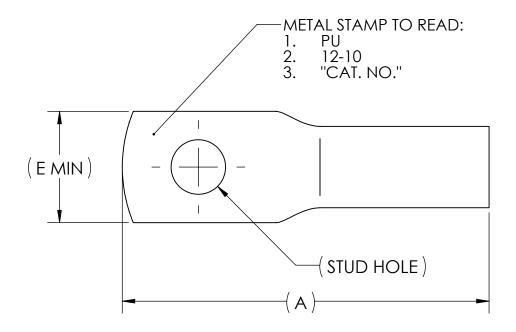
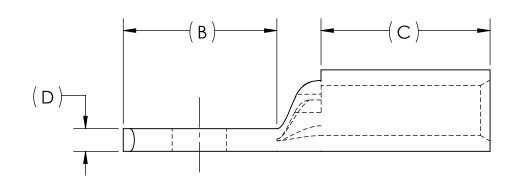
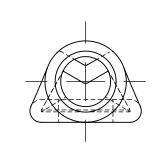
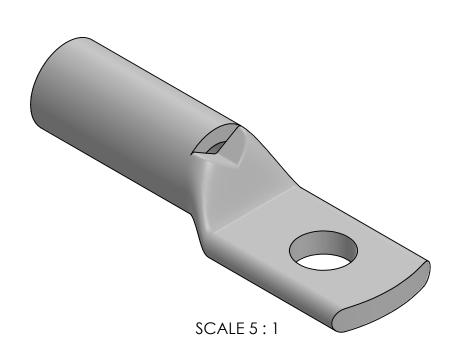
|--|

| CAT. NO. | STUD HOLE | DIMENSIONS | | | | | INSTALLATION TOOL | APPROX. WEIGHT | |
|-----------|--------------|------------|-----|-----|-----|-----|------------------------|-------------------|--|
| | | Α | В | С | D | E | BURNDY | (LB) | |
| BLY10-T7 | #4-6 | .96 | .40 | .44 | .06 | .29 | Y8MRBI | 0.006 | |
| BLY10-L36 | #8-10 | .80 | .40 | .44 | .06 | .28 | - MR8G98 Y10D Y14MV | 0.005 | |









NOTES:

- 1. ALL DIMENSIONS IN INCHES UNLESS OTHERWISE SPECIFIED
- TIN-PLATED TO INHIBIT CORROSION
- 3. RATED FOR COPPER CONDUCTORS ONLY
- 4. BEVELED ENTRY FOR EASY CABLE INSERTION
- 5. INSPECTION WINDOW TO ENSURE FULL CABLE INSERTION
- 6. ROUNDED TONGUE ACCOMMODATES FULL WASHER CLEARANCE AND ADJUSTABLE LUG ORIENTATION
- 7. CONNECTORS ARE SUITABLE FOR VOLTAGES UP TO 35 KV
- 8. FOR APPLICATIONS GREATER THAN 2000 VOLTS, CONSULT CABLE MANUFACTURER FOR VOLTAGE STRESS RELIEF INSTRUCTIONS



| 2 | 11227 | 11/16/2011 | | | |
|-----------|--------|------------|--|--|--|
| 1 | UPDATE | 2/7/1992 | | | |
| NO. | ECN | DATE | | | |
| REVISIONS | | | | | |

| | | Χ | | COPPER TUBING | | | | | |
|------------|-----|-------|------------------------|------------------------|---|--|--|--|--|
| Q | TY. | | PT. | N.A | ME OR I | DESCRIPT | ION | | |
| | | | | PE | NN-C | RIMP L | UG | | |
| | | | | | f | or | | | |
| 10 STR. At | | | | | AND 12 SOL. | | | | |
| | | | REF. DWG'S: 2H19-54300 | H:\2H19\BLY10 | | | 0 | | |
| | | | | | DRAWN B | Y: DT | DATE: 6/16/2023 | CHK'D: | QJB |
| | | 삗 | Ö | | SCALE: 4: | 1 INTERPR | ET PER ASME Y14.5-2009 | FILE: | 2H19 |
| | | Z | ž | | SIZE: B | Ö | D1.\/10 | | REV. |
| | | SEE . | CAT | EDINBORO, PA 16412 USA | $\bigoplus \Box$ | Š Ó Z | RLAIO | | 2 |
| | Q | QTY. | | QTY. PT. | QTY. PT. NA PE 10 REF. DWG'S: 2H19-54300 PENNUMBER 229 WATERFORD STREET | PENN-C PENN-C 10 STR. At REF. DWG'S: 2H19-54300 PENNDION SCALE: 4: SIZE: B | REF. DWG'S: 2H19-54300 REF. DWG'S: 2H19-54300 | PENN-CRIMP LUG for 10 STR. AND 12 SOL. REF. DWG'S: 2H19-54300 DRAWN BY: DT DATE: 6/16/2023 SCALE: 4:1 INTERPRET PER ASME Y14.5-2009 SIZE: B SIZE: B DL V 10 | PENN-CRIMP LUG for 10 STR. AND 12 SOL. REF. DWG'S: 2H19-54300 DRAWN BY: DT DATE: 6/16/2023 CHK'D: SCALE: 4:1 INTERPRET PER ASME Y14.5-2009 FILE: SIZE: B SIZE: B DL V 10 |