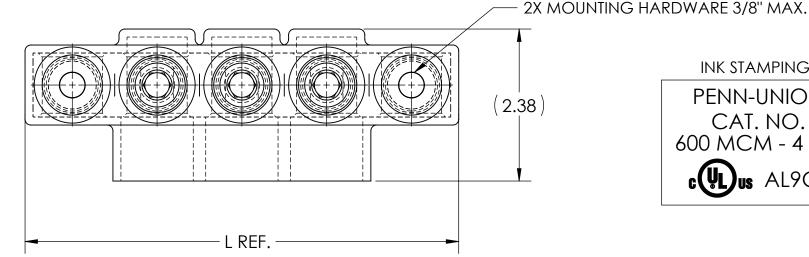
## S IPBBM-NA600-S

## NOTES:

- ALL DIMENSIONS IN INCHES UNLESS OTHERWISE SPECIFIED
- CONDUCTOR RANGE: 600 MCM 4 STR
- DESIGNED FOR APPLICATIONS WHERE SECURE MOUNTING OF CONNECTOR IS REQUIRED
- SUITABLE FOR USE IN PANEL BOARDS, CABLE TRAYS, RACEWAYS, DUCTS, AND TROUGHS
- INSULATION TEMPERATURE RATING: 135°C TO -40°C
- PRE-FILLED WITH OXIDE INHIBITOR
- SUPPLIED WITH REMOVABLE ACCESS PLUGS
- PRE-INSULATED WITH BLACK HIGH DIELECTRIC STRENGTH PLASTISOL
- HEX SIZE: 3/8"
- 10. INSTALLATION TORQUE: 400 IN • LB
- c(VL)us listed to 486A-486B for Aluminum and Copper

CONDUCTORS AT 90°C

CONNECTORS ARE RATED AND LISTED FOR PARALLEL USE. PLEASE SEE PARALLEL RATING SHEET FOR SPECIFIC INFORMATION

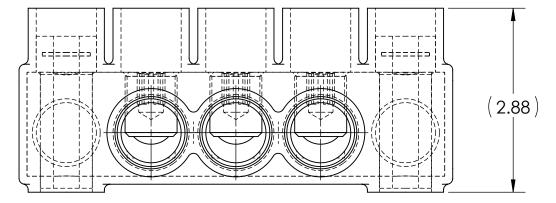


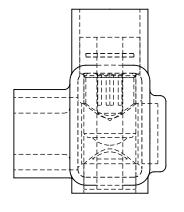
INK STAMPING:

PENN-UNION CAT. NO. 600 MCM - 4 STR



us AL9CU





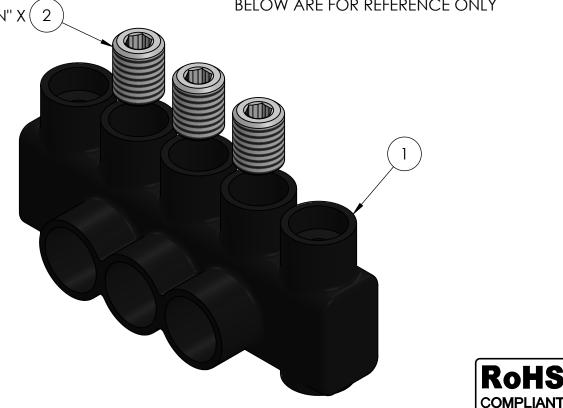
CONDUCTOR SIZE AND STRANDING						
CLASS B & C	CLASS G	CLASS H	CLASS I	CLASS K	DIESEL LOCOMOTIVE CABLE (DLO)	
600 MCM - 4 STR.	350 MCM (259/.0368) - #4 (49/.0292)	350 MCM (427/.0286) - #4 (133/.0177)	350 MCM (882/.0201) - #4 (105/.0201)	350 MCM (3458/.0100) - #4 (420/.0100)	373 MCM (925/.0201) - #4 (105/.0201)	

CAT. NO.	L REF.	N	NUMBER OF CONDUCTORS	APPROX. WEIGHT (LB)
IPBBM-NA600-25	5.45	2	2	0.866
IPBBM-NA600-3S	6.78	3	3	1.099
IPBBM-NA600-49	8.10	4	4	1.326
IPBBM-NA600-55	9.43	5	5	1.556
IPBBM-NA600-6S	10.75	6	6	1.787
IPBBM-NA600-85	13.40	8	8	2.247
IPBBM-NA600-10	16.05	10	10	2.707
IPBBM-NA600-12	18.70	12	12	3.167

**NOTES:** 

APPROX. WEIGHT EXCLUDES ITEMS 3 AND 4

CONDUCTOR PORTS ARE "N" QUANTITY, VIEWS BELOW ARE FOR REFERENCE ONLY



			2N	4	PLASTIC PLUG (NOT SHOWN)
			Χ	3	Cual-gel oxide inhibitor (not shown)
			Ν	2	ALUMINUM SET SCREW
			1	1	INSULATED ALUMINUM BODY
	Q	TY.		PT.	NAME OR DESCRIPTION
					BLACK INSULATED MOUNTABLE POWER BAR
					for
					600 MCM - 4 STR
					REF. DWG'S: 4304-55778S7 H:\4304\55778S7_C
-					DRAWN BY: QJB DATE: 6/15/2021 CHK'D: CLT
			TE.	0	PENNUNION SCALE: 2:3 INTERPRET PER ASME Y14.5-2009 FILE: 4304
			TABLI	ž	SIZE: B SIZE: B SIZE: B
			SEE 1	CAT	229 WATERFORD STREET SIZE: B S S IPBBM-NA600-S 4

11908

11841

11675

11576

ECN

REVISIONS

NO.

1/2/2020

4/2/2019

12/20/2016

6/23/2015

DATE