Öğ i IPBM-NA600-D 4

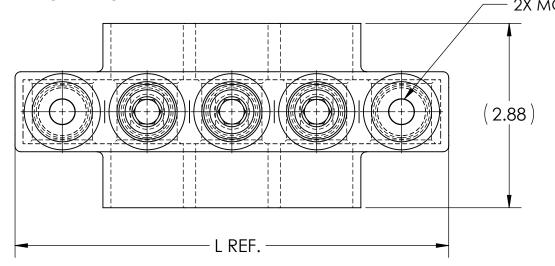
NOTES:

- 1. ALL DIMENSIONS IN INCHES UNLESS OTHERWISE SPECIFIED
- 2. CONDUCTOR RANGE: 600 MCM 4 STR
- 3. DESIGNED FOR APPLICATIONS WHERE SECURE MOUNTING OF CONNECTOR IS REQUIRED
- 4. SUITABLE FOR USE IN PANEL BOARDS, CABLE TRAYS, RACEWAYS, DUCTS, AND TROUGHS
- 5. INSULATION TEMPERATURE RATING: 135°C TO -40°C
- 6. PRE-FILLED WITH OXIDE INHIBITOR
- 7. SUPPLIED WITH REMOVABLE ACCESS PLUGS
- 8. PRE-INSULATED WITH CLEAR HIGH DIELECTRIC STRENGTH PLASTISOL
- 9. HEX SIZE: 3/8"
- 10. INSTALLATION TORQUE: 400 IN LB
- 11. CUL) US LISTED TO 486A-486B FOR ALUMINUM AND COPPER

CONDUCTORS AT 90°C

12. CONNECTORS ARE RATED AND LISTED FOR PARALLEL USE. PLEASE SEE PARALLEL RATING SHEET FOR SPECIFIC INFORMATION

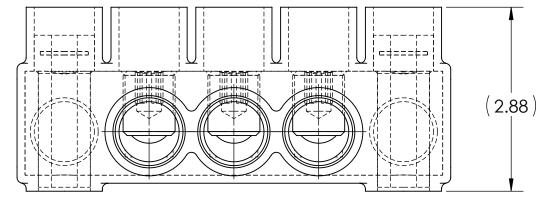
—— 2X MOUNTING HARDWARE 3/8" MAX.

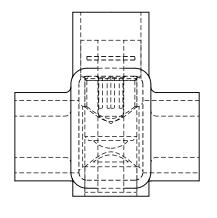


INK STAMPING:

PENN-UNION CAT. NO. 600 MCM - 4 STR







CONDUCTOR SIZE AND STRANDING						
CLASS B & C	CLASS G	CLASS H	CLASS I	CLASS K	DIESEL LOCOMOTIVE CABLE (DLO)	
600 MCM - 4 STR.	350 MCM (259/.0368) - #4 (49/.0292)	350 MCM (427/.0286) - #4 (133/.0177)	350 MCM (882/.0201) - #4 (105/.0201)	350 MCM (3458/.0100) - #4 (420/.0100)	373 MCM (925/.0201) - #4 (105/.0201)	

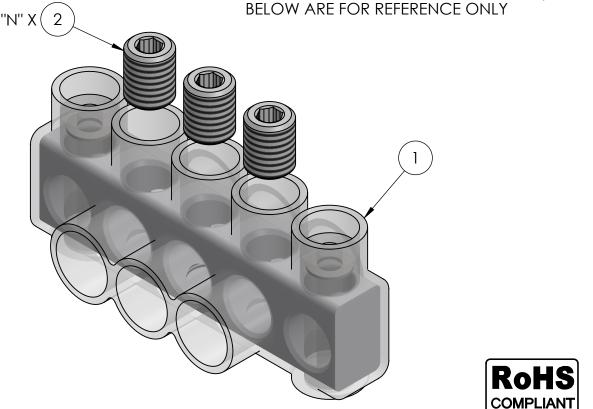
4	11908	1/2/2020	
3	11841	4/2/2019	
2	11675	12/20/2016	
1	11576	6/19/2015	
NO.	ECN	DATE	
revisions			

CAT. NO.	L REF.	Ν	NUMBER OF CONDUCTORS	APPROX. WEIGHT (LB)
IPBM-NA600-2D	5.45	2	2	0.878
IPBM-NA600-3D	6.78	3	3	1.118
IPBM-NA600-4D	8.10	4	4	1.350
IPBM-NA600-5D	9.43	5	5	1.585
IPBM-NA600-6D	10.75	6	6	1.821
IPBM-NA600-8D	13.40	8	8	2.293
IPBM-NA600-10D	16.05	10	10	2.764
IPBM-NA600-12D	18.70	12	12	3.236

NOTES:

1. APPROX. WEIGHT EXCLUDES ITEMS 3 AND 4

2. CONDUCTOR PORTS ARE "N" QUANTITY, VIEWS BELOW ARE FOR REFERENCE ONLY



		3N	4	PLASTIC PLUG (NOT SHOWN)				
		Χ	3	CUAL-GEL OXIDE INHIBITOR (NOT SHOWN)				
		Ν	2	ALUMINUM SET SCREW				
		1	1	I INSULATED ALUMINUM BODY				
Q	TY.		PT.	NAME OR DESCRIPTION				
				CLEAR INSULATED MOUNTABLE POWER BAR				
				for				
				600 MCM - 4 STR				
				REF. DWG'S: 4304-55777S8 H:\4304\55777S8_0	 C			
				DRAWN BY: QJB DATE: 6/15/2021 CHK'D: CL	_T			
		쁘	Ö.	PENNUNION SCALE: 2:3 INTERPRET PER ASME Y14.5-2009 FILE: 430	4			
		[ABLI	0 N	SIZE: B () IDDA A NIA (OO D	EV.			
			CAT	229 WATERFORD STREET SIZE: B O O IPBM-NA600-D	4			
		S	$\overline{}$					